SkelCapsupercapacitor

- + Capacitance 3200 F
- + Extreme power density
- + Durable and safe aluminum casings
- + Weldable terminals*
- + High cycle life >1,000,000 cycles
- + High temperature tolerance (operating and storage)
- + German quality
- + RoHS compliant
- + UL certified





General	Value	Unit
Rated voltage V _R	2.85	V
Rated capacitance	3200	F
Specific energy	6.8	Wh/kg
Product code	6710038	
DC 10ms ESR rated	0.14	$m\Omega$
DC 1s ESR rated	0.18	$m\Omega$
Maximum peak current, for 1 second ^{1, 9}	2.89	kA
Leakage current (At 2.85 V, 25 °C	11.0	mA

Standards and certifications

Vibration Specification	ISO 16750-3, Table 12
Certifications	RoHS, UL 810A

Physical parameters

and 72 hours, max)

Mass, typical (± 3-6 q, from small to large size)	0.53	kg
Volume	0.390	L
Diameter (± 0.2 mm, including label), D1	60.2	mm
Length (± 0.3 mm), L1	138	mm
Terminal diameter, D2	12	mm
Terminal length, L2	3.2	mm

Power	Value	Unit
Nominal power, calculated from 10ms E	SR (for com	nparison)
Specific power, matched impedance ⁶	27	kW/kg
Power density, matched impedance ⁷	37	kW/L
Nominal power, calculated from 1s ESF Power, matched impedance ⁵ Specific power, matched impedance ⁶	R (for enginee 11.3 21	ring) kW kW/kg
Power density, matched impedance ⁷	29	kW/L

Temperature and Life

Operating temperature range		
Minimum	-40	°C
Maximum	+65	°C
Storage temperature range (uncharged	d)	
Minimum	-40	°C
Maximum	+50	°C
Life		
Lifetime @ V _R and +65 °C Capacitance decrease 20% against rated value; 1s ESR increase 100% against rated value	1500	Hours
Storage life @ RT, uncharged Cyclelife @ RT, between $V_{\rm R}$ and $V_{\rm R}/2$	10 1,000,000	Years Cycles



Energy	Value	Unit
Energy ²	3.6	Wh
Specific energy ³	6.8	Wh/kg
Energy density 4	9.3	Wh/L

Safety

Short circuit current	20.4	kA
SHOLL CHECKLE CHILETIC	20.1	10 1

(For informational purposes - do not use as operating current.)

Thermal (based on DC 1s ESR)	Value	Unit
Thermal resistance given $\Delta T = 30^{\circ}\text{C}$, R _{th} Thermal capacitance, C _{th} , typical Max continuous current ¹⁰ , $\Delta T = 15^{\circ}\text{C}$ ⁸ Max continuous current ¹⁰ , $\Delta T = 40^{\circ}\text{C}$ ⁸	3.0 633.7 167 273	°C/W J/°C A A

Package details	Value	Unit
Package quantity Package weight	25 14.1	pcs kg
Package height	170	mm
Package width	395	mm
Package depth	395	mm

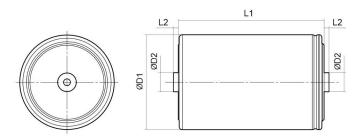
(1) Maximum peak current (1 sec) =
$$\frac{\frac{1}{2} \text{ CV}}{\text{C} \times \text{ESR} + 1\text{s}}$$
 (2) $\text{E}_{\text{stored}} = \frac{\frac{1}{2} \text{ CV}^2}{3600}$ (3) $\text{E}_{\text{max}} = \frac{\frac{1}{2} \text{ CV}}{3600 \times \text{r}}$

(4)
$$E_{\text{max}} = \frac{\frac{1}{2} \text{ CV}^2}{3600 \times \text{volume}}$$
 (5) $P_{\text{max}} = \frac{\text{V}^2}{4 \times \text{ESR}}$

(6)
$$P_{\text{max}} = \frac{V^2}{4 \times \text{ESR} \times \text{mass}}$$

(7)
$$P_{\text{max}} = \frac{V^2}{4 \times \text{ESR} \times \text{volume}}$$
 (8)

(8)
$$I_{max} = \sqrt{\frac{\Delta T}{ESR \times R_{th}}}$$



(9) The stated maximum peak current should not be exceeded during use. If the limit is to be exceeded by the customer, Skeleton must be consulted beforehand and give approval for the exceeded power load. Typical value represents the mean production sample value. Rated value represents the absolute minimum capacitance or maximum ESR value of production sample.

*Power values calculated using DC 10ms ESR ≈ AC 100Hz.

Standard markings

- + Name of manufacturer, part number, serial number, rated voltage
- + Rated capacitance, negative and positive terminals, warning marking
- + Total energy in watt-hours
- + Electrolyte material used

Notes

- + Testing instructions available on www.skeletontech.com
- + All information provided on this data sheet and all subsequent ultracapacitors sales and testing are subject to Standard Terms of Service (ToS) available on www.skeletontech.com, document General Terms of Sale for Skeleton Technologies GmbH.

SkelCapsupercapacitor

The SkelCap supercapacitor series brings the benefits of our patented production technology to a form factor most commonly found in industry. These cells are developed for a variety of applications and offer very high power and excellent lifetime characteristics.

- + Capacitance 3400 F
- + Extreme power density
- Durable and safe aluminum casings
- + Non-Threaded terminals
- + High cycle life >1,000,000 cycles
- + RoHS & UL810A compliant





General Specifications*	Value	Unit
Rated voltage V _R	3.0	V
Specific energy	8.4	Wh/kg
Nominal specific power	26.0	kW/kg
Practical specific power	21.0	kW/kg

Standards and certifications

Vibration Specification	ISO 16750-3, Table 12
Shock Resistance	IEC60068-2-27 Shock Test
Certifications	RoHS
Standards	REACH, UL 810A

General	Value	Unit
Product code	6710048	
Rated capacitance	3400	F
DC 1s ESR, rated at 50A	0.21	$\text{m}\Omega$
DC 10ms ESR, rated at 50A	0.17	$\text{m}\Omega$
Maximum peak current, for 1 second ^{1,9}	3035	Α

Energy

Energy ²	4.25	Wh
Specific energy ³	8.4	Wh/kg
Energy density ⁴	10.9	Wh/L

Temperature and Life	Value	Unit
Operating temperature range		
Minimum	-40	°C
Maximum	+65	°C
Storage temperature range (uncharged	l)	
Minimum	-40	°C
Maximum	+50	°C
Life		
Lifetime @ V _R and +65 °C Capacitance decrease 20% against rated value; 1s ESR increase 100% against rated value	1500	Hours
Storage life @ RT, uncharged	10	Years
Cyclelife @ RT, between $V_{\rm R}$ and $V_{\rm R}/2$	1,000,000	Cycles

Power

Nominal power, calculated from 10 ms ESR $(for\ comparison)$

Specific power, matched Impedance ⁶	26.0	kW/kg
Power density, matched Impedance ⁷	34.0	kW/L

Practical power, calculated from 1 s ESR (for engineering)

Power density, matched impedance ⁷	27.5	kW/L
Specific power, matched Impedance ⁶	21.0	kW/kg
Power, matched impedance ⁵	10.7	kW

Safety

(For informational purposes - do not use as operating current.)

Short circuit current

skeleton

18.8

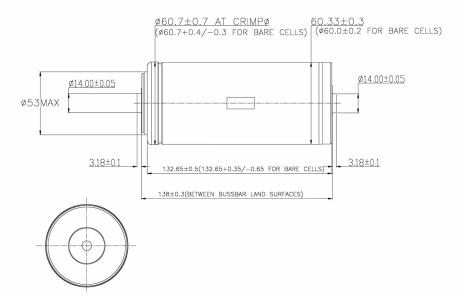
kΑ

Physical parameters	Value	Unit	Thermal (based on DC 1s ESR)	Value	Unit
Mass. Typical	0.51	kg	Thermal resistance, R _{ca} , typical	3.35	°C/W
Volume	0.39	L	Thermal capacitance, C _{th} , typical	0.6	kJ/°C
Diameter	60	mm	Max continuous current, ΔT = 15°C 8	150	Α
Length	138	mm	Max continuous current, ΔT = 40°C 8	244	Α

(1) Maximum peak current (1 sec) =
$$\frac{\frac{1}{2} \text{ CV}}{\text{C} \times \text{ESR} + 1\text{s}}$$
 (2) $\text{E}_{\text{stored}} = \frac{\frac{1}{2} \text{ CV}^2}{3600}$ (3) $\text{E}_{\text{max}} = \frac{\frac{1}{2} \text{ CV}^2}{3600 \times \text{mass}}$

(4)
$$E_{max} = \frac{1/2 \text{ CV}^2}{3600 \times \text{volume}}$$
 (5) $P_{max} = \frac{V^2}{4 \times \text{ESR}}$ (6) $P_{max} = \frac{V^2}{4 \times \text{ESR} \times \text{mass}}$

(7)
$$P_{\text{max}} = \frac{V^2}{4 \times \text{ESR} \times \text{volume}}$$
 (8) $I_{\text{max}} = \sqrt{\frac{\Delta T}{\text{ESR} \times R_{\text{th}}}}$



(9) The stated maximum peak current should not be exceeded during use. If the limit is to be exceeded by the customer, Skeleton must be consulted beforehand and give approval for the exceeded power load. Typical value represents the mean production sample value Rated value represents the absolute minimum capacitance or maximum ESR value of production sample.

Standard markings

- + Name of manufacturer, part number, serial number, rated voltage
- * Rated capacitance, negative and positive terminals, warning marking
- + Total energy in watt-hours
- + Electrolyte material used

Notes

- + Testing instructions available on www.skeletontech.com
- + All information provided on this data sheet and all subsequent ultracapacitors sales and testing are subject to Standard Terms of Service (ToS) available on www.skeletontech.com, document General Terms of Sale for Skeleton Technologies GmbH.

SkelCapsupercapacitor

- + Capacitance 5000 F
- + Extreme power density
- + Durable and safe aluminum casings
- + Weldable terminals
- + High cycle life >1,000,000 cycles
- + High temperature tolerance (operating and storage)
- + German quality
- + RoHS compliant







General	Value	Unit
Rated voltage V _R	3	V
Rated capacitance	5000	F
Initial capacitance, typical	5200	F
DC 10ms ESR rated	0.14	$m\Omega$
DC 1s ESR rated	0.20	$m\Omega$
ESR (IEC62391-1), rated	0.20	$m\Omega$
Maximum peak current, for 1 second ^{1,9}	3.8	kA

Standards and certifications

Vibration Specification	ISO 16750-3, Table 12 Table 14
Certifications	RoHS

Physical parameters

Mass, typical (± 3-6 g, from small to large size)	0.565	kg
Volume	0.390	L
$Diameter~(\pm~0.2~\text{mm, including label}),~\text{D1}$	60.2	mm
Length (± 0.3 mm), L1	138	mm
Terminal diameter, D2	12	mm
Terminal length, L2	3.2	mm

Power	Value	Unit
Nominal power, calculated from 10ms E	SR (for comp	parison)
Power, matched impedance ⁵	16.1	kW
Specific power, matched impedance ⁶	28.4	kW/kg
Power density, matched impedance ⁷	41.2	kW/L
Nominal power, calculated from 1s ESR	(for engineeri	ng)
Power, matched impedance 5	11.2	kW
Specific power, matched impedance ⁶	19.9	kW/kg
Power density, matched impedance ⁷	28.9	kW/L
Temperature and Life		
Operating temperature range		
Minimum	-40	°C
Maximum	+65	°C
Storage temperature range (uncharged))	
Minimum	-40	°C
Maximum	+50	°C
Life		
Capacitance decrease 20% from rated value resistance increase 100% from rated value	e;	
Storage life @ RT, uncharged	10	Years

Cyclelife @ RT, between $V_{\mbox{\tiny R}}$ and $V_{\mbox{\tiny R}}/2$

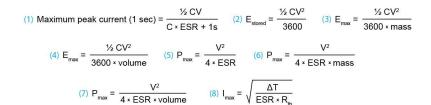


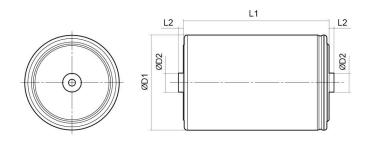
1,000,000

Cycles

Energy	Value	Unit	Thermal (based on DC 1s ESR)	Value	Unit
Energy ²	6.3	Wh	Thermal resistance given $\Delta T = 30^{\circ}$ C, R _{th}	3	°C/W
Specific energy ³	11.1	Wh/kg	Thermal capacitance, C _{th} , typical	634	J/°C
Energy density ⁴	16.0	Wh/L	Max continuous current ¹⁰ , ΔT = 15°C ⁸	158	Α
			Max continuous current ¹⁰ , ΔT = 30°C ⁸	224	Α
Safety			Max continuous current ¹⁰ , ΔT = 40°C ⁸	258	Α
Short circuit current	21.4	kA			

(For informational purposes do not use as operating current.)





(9) The stated maximum peak current should not be exceeded during use. If the limit is to be exceeded by the customer, Skeleton must be consulted beforehand and give approval for the exceeded power load. Typical value represents the mean production sample value.

Rated value represents the absolute minimum capacitance or maximum ESR value of production sample.

Standard markings

- + Name of manufacturer, part number, serial number, rated voltage
- * Rated capacitance, negative and positive terminals, warning marking
- + Total energy in watt-hours
- + Electrolyte material used

Notes

- + Testing instructions available on www.skeletontech.com
- + All information provided on this data sheet and all subsequent ultracapacitors sales and testing are subject to Standard Terms of Service (ToS) available on www.skeletontech.com, document General Terms of Sale for Skeleton Technologies GmbH.

^{*}Power values calculated using DC 10ms ESR ≈ AC 100Hz.